


Lunch 'n Learn

Pricing Model Maintenance



Presented by: Jenny Mello

This Session is Designed For:



Financial Compass and Budget Compass Plus

Pricing Model Maintenance

What's in there now?

- Rate Forecast
- Pricing Assumptions
- Reports

What should it be?

- Get together
- Discuss!

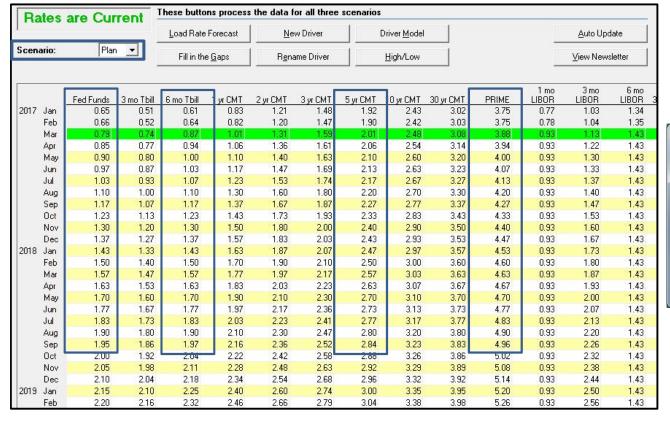
How do I update it?

- Account Projections
- Pricing Model
- New Spreads

1. What's in there now?



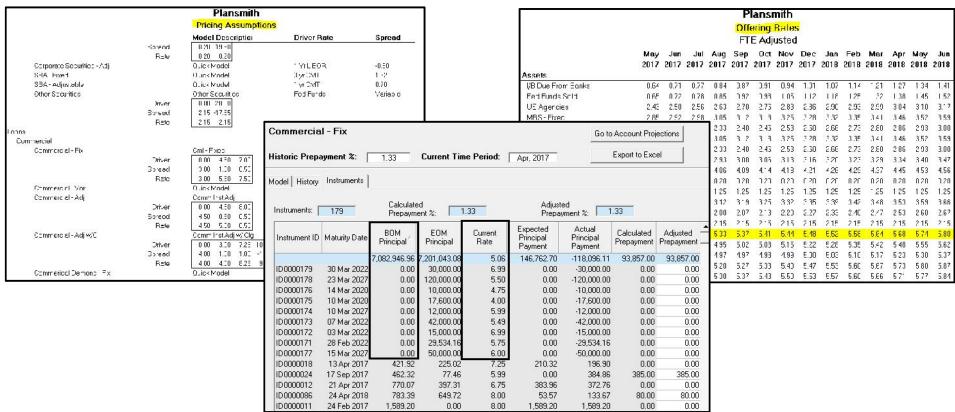
Rates are going up!



Compute new rates!



1. What's in there now?

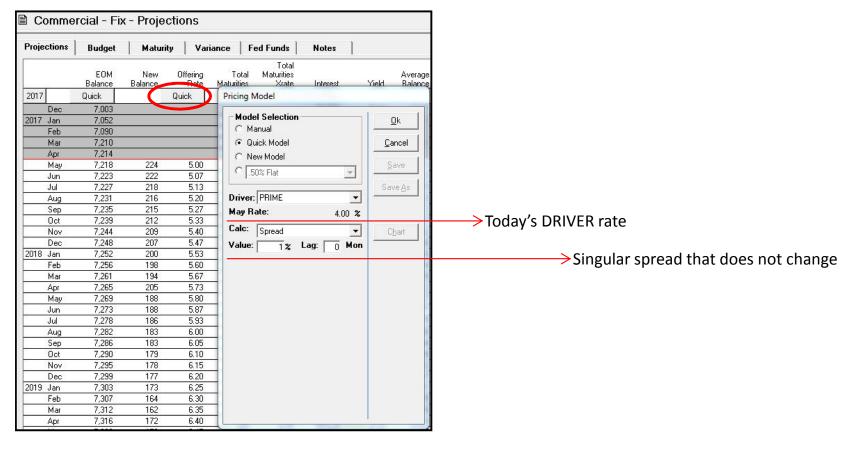


2. What should it be?

Plansmith 1 Year Parallel Rate Sh As of the end of April, 2 Immediate Shock	Plansmith 1 Year Parallel Rate Shock - Offering Rates As of the end of April, 2017 Immediate Shock																						
	-400	-300	-200	-100	0	100	200	300							100	75	50	25	0	25	50	75	100
Assets									Liabili	ties													
Commercial - Fix	1.00	2.00	3.00	4.00	5.00	6.00	7.00	8.00	NOW	- Per	sonal				0.20	0.18	0.15	0.13	0.10	0.13	0.15	0.18	0.20
Commercial - Var	5.75	5.75	5.75	5.75	5.75	5.75	6.75	7.75	NOW	/ - Nor	Perso	nal			0.20	0.18	0.15	0.13	0.10	0.13	0.15	0.18	0.20
Commercial - Adj w/FC	4.00	4.00	4.00	4.00	5.00	6.00	7.00	8.00	NOW	- Bus	iness				1.98	1.98	1.98	1.98	1.98	1.98	1.98	1.98	1.98
Commercial - Adj w/C	Plans	mith	i												0.53	0.50	0.48	0.45	0.43	0.45	0.48	0.50	0.53
Commerical Demand - Fix															0.50	0.50	0.50	0.50	0.50	0.50	0.50	0.50	0.50
Commercial Demand - Var	1 Year Parallel Rate Shock - Offering Rates Betas														0.68	0.55	0.41	0.28	0.14	0.28	0.41	0.55	0.68
Commercial Demand - Adj	As of the end of April, 2017 % Offering Rate Change per 100 Basis Points of Immediate Shock														0.92	0.79	0.65	0.52	0.38	0.52	0.65	0.79	0.92
Commerical LOC - Var	% Uffering	Hate Ch	nange p	er 100 B	asis Poii										0.25	0.21	0.18	0.14	0.10	0.14	0.18	0.21	0.25
Tax Free Municipal - Fix						-400	0 -300) -20	0 -100	0	100	200	300	400	0.25	0.21	0.18	0.14	0.10	0.14	0.18	0.21	0.25
Tax Free Municipal - Adj	Liabilities														1 20	1 20	1.20	1.20	1 20	1 20	1.20	1.20	1.20
Guaranteed SBA Loans	NOW-Personal 1 ⁻							1	2 3	0	10	10	10	10	1 31	1.11	0.91	0.71	0.51	0.71	0.91	1.11	1.31
Commercial P/E - Fix	NOW-Non Personal						1	1	2 3	0	10	10	10	10	1 40	1 20	1.00	0.80	0.60	0.80	1.00	1.20	1.40
Commercial P/E - Var	NOW-Business 0 (0	0 0	0	0	0	0	0	1.97	1.76	1.55	1.34	1.12	1 34	1.55	1.76	1.97	
Commercial R/E - Adj	Public - Interest Checking 7 9 1							4 28	0	10	10	10	10	1.37	1.70	1.72	1.52	1.32	1.52	1.72	1.92	2.12	
Commercial R/E - Adj w/C	Health Savings Accounts 0 0							0 0	0	0	0	0	0	2.12		25.50	. 1077	CHARLES TO		12 12 12 12	2 19	- TAN 1878	
Residential R/E - Fix	- MMDA	Perso	nal				0	D	0 0	0	54	32	25	22	/ 34	7 19	1 44	1 /4	1 54	1 /4	1 44	/ 14	/ 14
	MMDA	Nonpe	ersone	d			6	8 1	1 23	0	54	54	54	54									
	Saving	s Pers	onal			1	5 2	0 3	0 60	0	15	16	16	16									
	Saving	s Non	oersor	al		1	5 2	0 3	0 60	0	15	16	16	16								6)

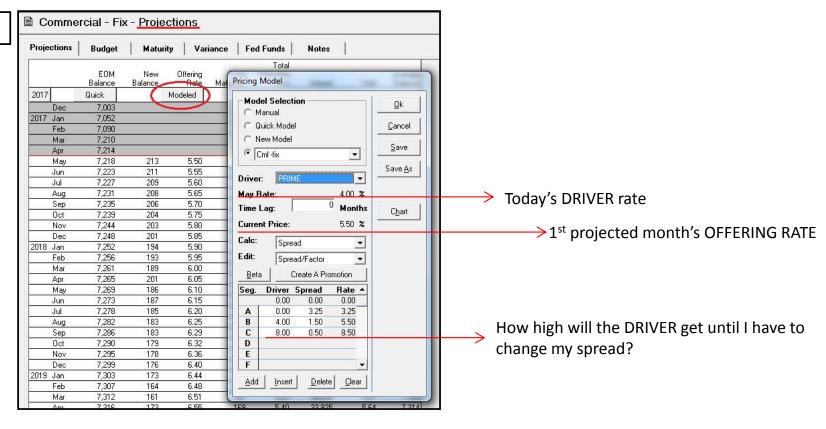
3. How do I update it?

QUICK MODEL



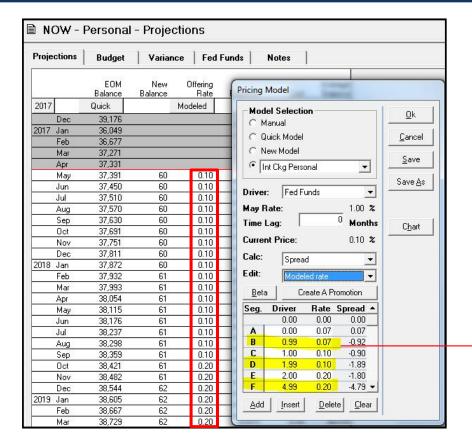
3. How do I update it?

NEW MODEL



3. How do I update it?

STEP-UP MODEL



Build in levels to hold rate constant

StrategyGPS



Book your free 15-Minute Master Strategy Session with Kevin!

kevin@plansmith.com



Upcoming Events

Compass Roundtable - Friday, June 23th 2017 Compass Advanced Coaching - Thursday, September 21st 2017 Compass Roundtable - Friday, December 15th 2017

Upcoming Lunch 'n Learns

July - Model Housekeeping August - Maximize the Excel Add-In

Check out www1.plansmith.com/events for more event info, or contact Jenny Mello at 800-323-3281 or jenny@plansmith.com



Thanks for Attending!

If you have any questions, please contact us at 800-323-3281 or support@plansmith.com