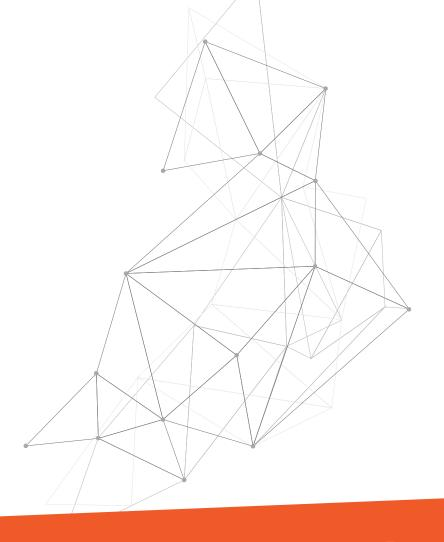
# Plansmith Lunch 'n Learn

**All About Graphs** 



Presenter: Jenny Mello & Bill Smith

# This session is design for:



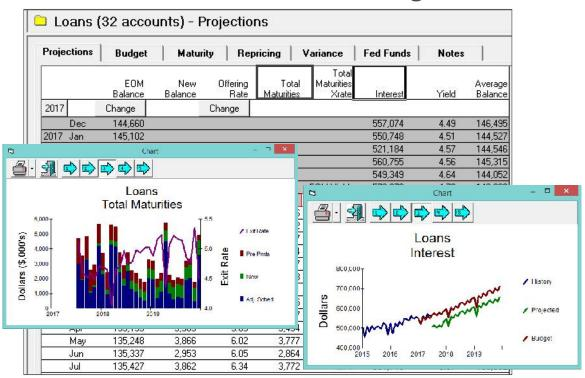
## **All Compass Users**

- Financial Compass
- Budget Compass Plus
- Budget Compass



# **Account Projections Planning**

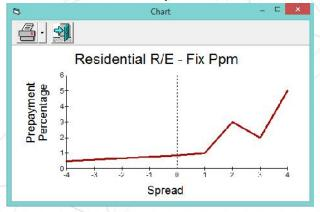
## Double-click column headings



#### **Index Rate Projections**



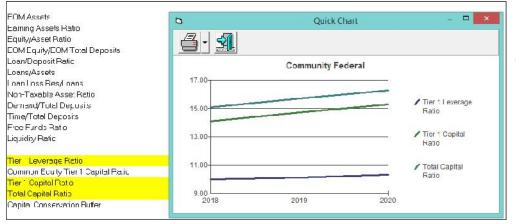
#### Assumptions





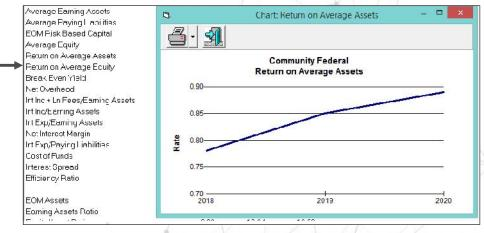
# Reporting





#### Double-click one line

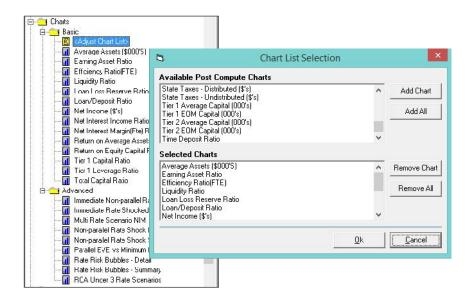
or



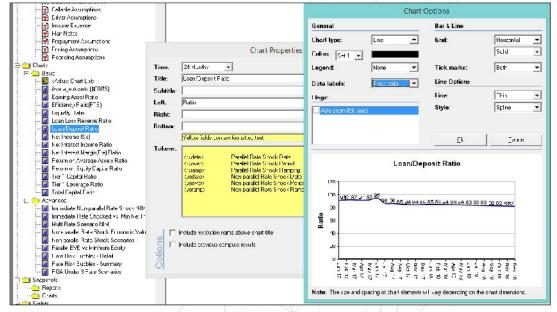


## Presentation

#### Add new Charts



#### **Chart Appearance**





# What's Next?

Thur, June 21<sup>st</sup> - Fri, June 22<sup>nd</sup> 2018 - 2-day Roundtable & Coaching Event Friday, September 14<sup>th</sup> 2018 - Compass Advanced Coaching Friday, December 14<sup>th</sup> 2018 - Compass Roundtable

## **Upcoming Lunch 'n Learns**

**April – Executive Dashboard May – Risk Compass** 

Check out www3.plansmith.com/events-page for more event info

Thanks for attending!









## **Questions?**

Jenny Mello

Client Development 800-323-3281 jenny@plansmith.com support@plansmith.com

